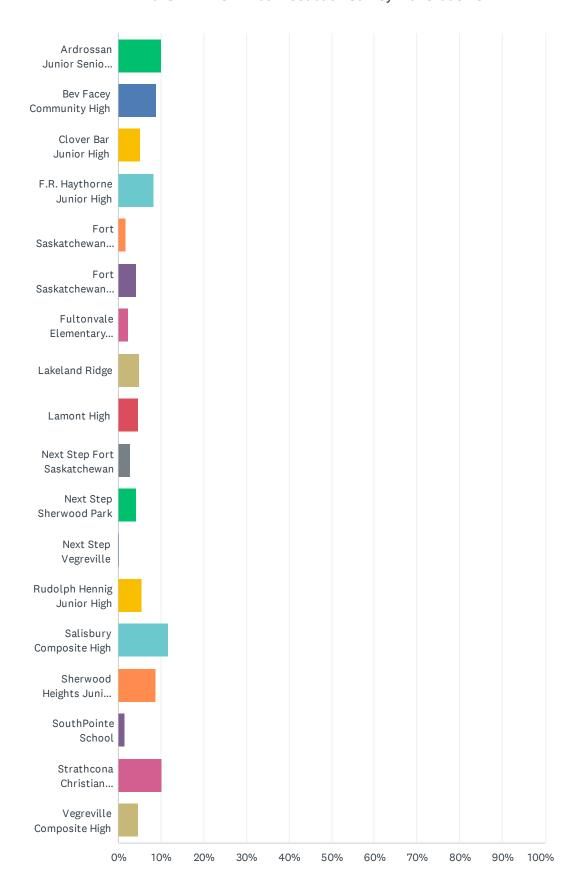
Q1 What school do you currently attend?

Answered: 2,066 Skipped: 0

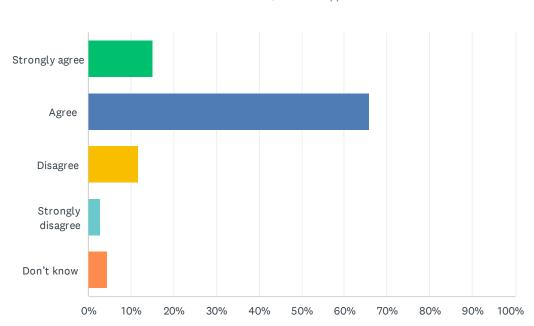


2023-24 EIPS Annual Feedback Survey: For Students

ANSWER CHOICES	RESPONSES	
Ardrossan Junior Senior High	10.07%	208
Bev Facey Community High	9.05%	187
Clover Bar Junior High	5.03%	104
F.R. Haythorne Junior High	8.33%	172
Fort Saskatchewan Christian	1.69%	35
Fort Saskatchewan High	4.16%	86
Fultonvale Elementary Junior High	2.37%	49
Lakeland Ridge	4.89%	101
Lamont High	4.65%	96
Next Step Fort Saskatchewan	2.76%	57
Next Step Sherwood Park	4.21%	87
Next Step Vegreville	0.15%	3
Rudolph Hennig Junior High	5.52%	114
Salisbury Composite High	11.81%	244
Sherwood Heights Junior High	8.81%	182
SouthPointe School	1.50%	31
Strathcona Christian Academy Secondary	10.26%	212
Vegreville Composite High	4.74%	98
TOTAL		2,066

Q2 At school, my individual learning needs are met.

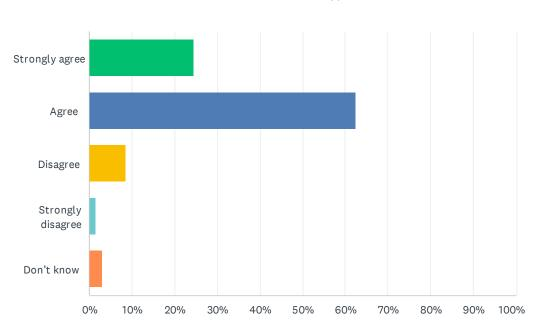




ANSWER CHOICES	RESPONSES	
Strongly agree	15.09%	303
Agree	65.94%	1,324
Disagree	11.75%	236
Strongly disagree	2.74%	55
Don't know	4.48%	90
TOTAL		2,008

Q3 At school, I'm encouraged to do my best.

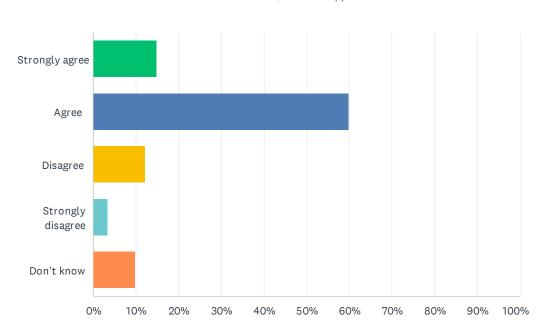




ANSWER CHOICES	RESPONSES	
Strongly agree	24.55%	493
Agree	62.45%	1,254
Disagree	8.57%	172
Strongly disagree	1.49%	30
Don't know	2.94%	59
TOTAL		2,008

Q4 I'm demonstrating growth in literacy.

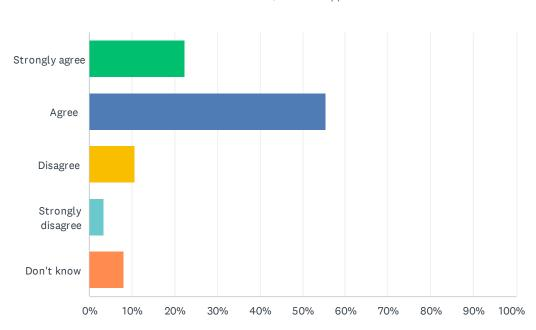




ANSWER CHOICES	RESPONSES	
Strongly agree	14.90%	299
Agree	59.94%	1,203
Disagree	12.06%	242
Strongly disagree	3.39%	68
Don't know	9.72%	195
TOTAL		2,007

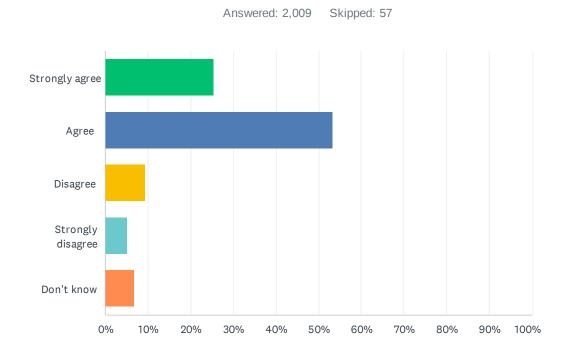
Q5 I'm demonstrating growth in numeracy.





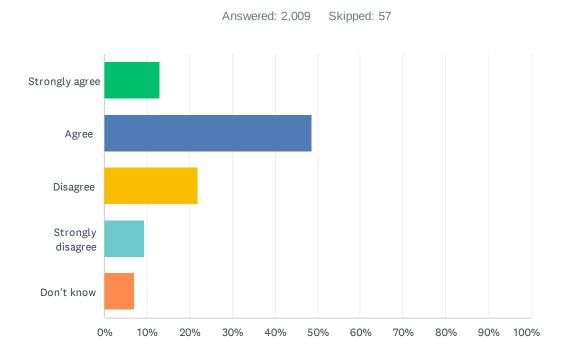
ANSWER CHOICES	RESPONSES	
Strongly agree	22.39%	448
Agree	55.42%	1,109
Disagree	10.59%	212
Strongly disagree	3.40%	68
Don't know	8.20%	164
TOTAL		2,001

Q6 I have an understanding of First Nations, Métis and Inuit culture and history.



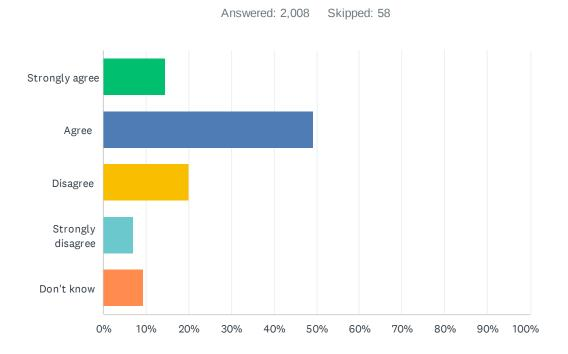
ANSWER CHOICES	RESPONSES	
Strongly agree	25.29%	508
Agree	53.36%	1,072
Disagree	9.46%	190
Strongly disagree	5.03%	101
Don't know	6.87%	138
TOTAL		2,009

Q7 I'm learning the knowledge, skills and attitudes necessary to be successful in life.



ANSWER CHOICES	RESPONSES	
Strongly agree	13.04%	262
Agree	48.53%	975
Disagree	22.05%	443
Strongly disagree	9.41%	189
Don't know	6.97%	140
TOTAL		2,009

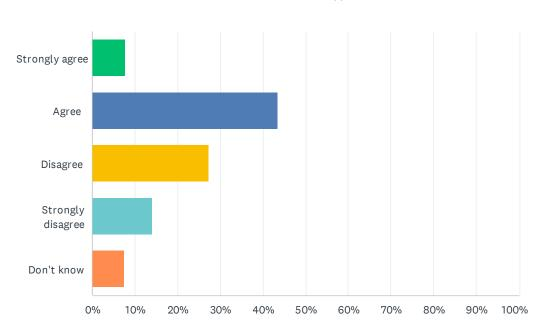
Q8 I feel supported by my school as I prepare for life beyond high school.



ANSWER CHOICES	RESPONSES
Strongly agree	14.59% 293
Agree	49.15% 987
Disagree	19.97% 401
Strongly disagree	6.97% 140
Don't know	9.31% 187
TOTAL	2,008

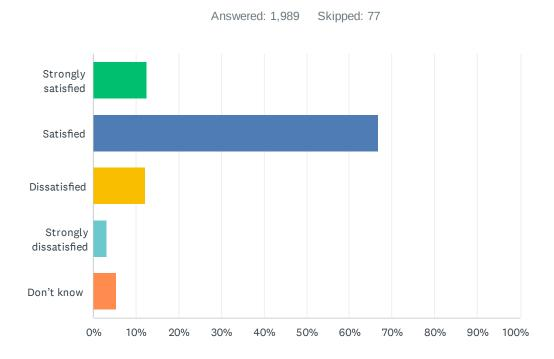
Q9 I find my school work interesting and am engaged in my learning.





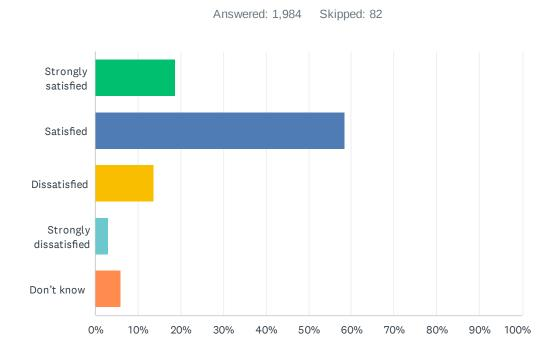
ANSWER CHOICES	RESPONSES	
Strongly agree	7.76%	56
Agree	43.46% 8	74
Disagree	27.20% 54	47
Strongly disagree	14.02%	82
Don't know	7.56%	52
TOTAL	2,0	11

Q10 How satisfied are you with the quality of education you're receiving at your school?



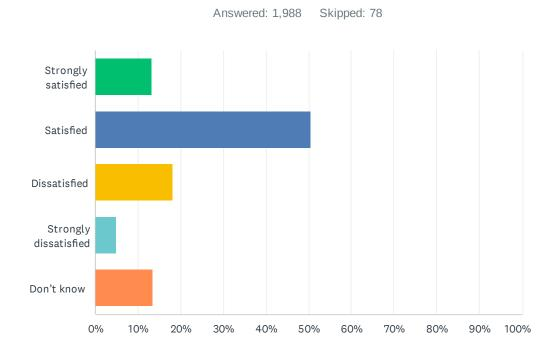
ANSWER CHOICES	RESPONSES	
Strongly satisfied	12.52%	249
Satisfied	66.82%	1,329
Dissatisfied	12.12%	241
Strongly dissatisfied	3.17%	63
Don't know	5.38%	107
TOTAL		1,989

Q11 How satisfied are you with the quality of teaching you're receiving?



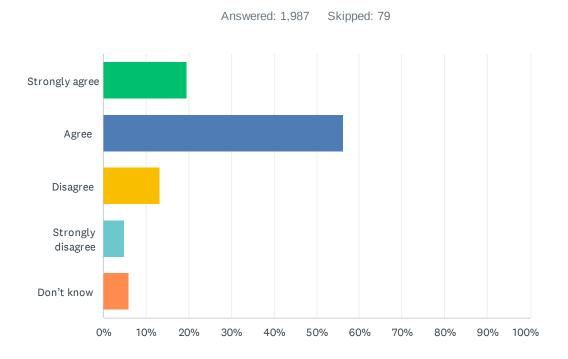
ANSWER CHOICES	RESPONSES	
Strongly satisfied	18.80%	373
Satisfied	58.52%	1,161
Dissatisfied	13.71%	272
Strongly dissatisfied	2.97%	59
Don't know	6.00%	119
TOTAL		1,984

Q12 How satisfied are you with the leadership at your school?



ANSWER CHOICES	RESPONSES	
Strongly satisfied	13.18%	262
Satisfied	50.45%	1,003
Dissatisfied	18.06%	359
Strongly dissatisfied	4.93%	98
Don't know	13.38%	266
TOTAL		1,988

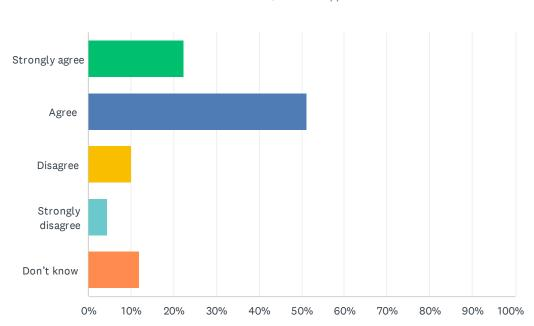
Q13 My school encourages students to be responsible, respectful and engaged citizens.



ANSWER CHOICES	RESPONSES	
Strongly agree	19.58%	389
Agree	56.32%	1,119
Disagree	13.24%	263
Strongly disagree	4.98%	99
Don't know	5.89%	117
TOTAL		1,987

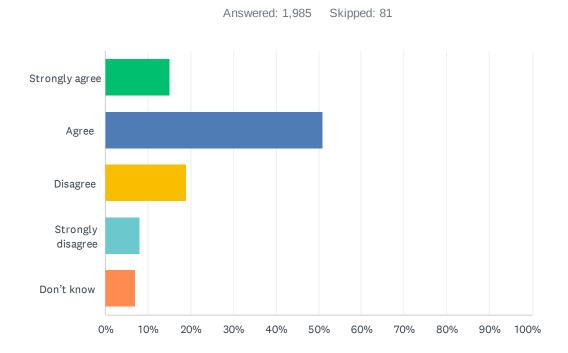
Q14 The staff at my school care about me.





ANSWER CHOICES	RESPONSES	
Strongly agree	22.44%	445
Agree	51.13%	1,014
Disagree	10.04%	199
Strongly disagree	4.44%	88
Don't know	11.95%	237
TOTAL		1,983

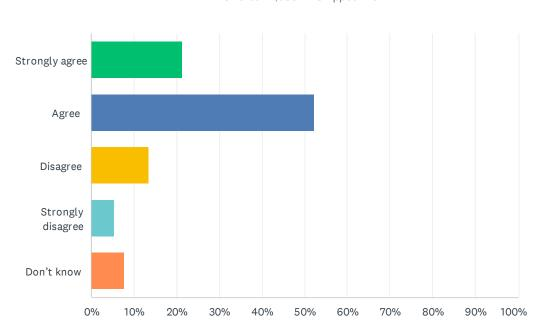
Q15 My school expects students to behave responsibly, and if not, they're dealt with fairly.



ANSWER CHOICES	RESPONSES	
Strongly agree	15.21%	302
Agree	50.93%	1,011
Disagree	18.89%	375
Strongly disagree	8.01%	159
Don't know	6.95%	138
TOTAL		1,985

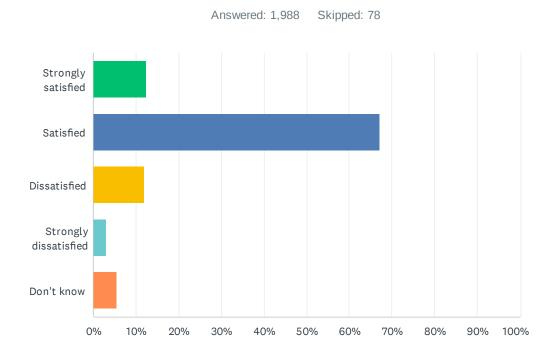
Q16 My school is safe.





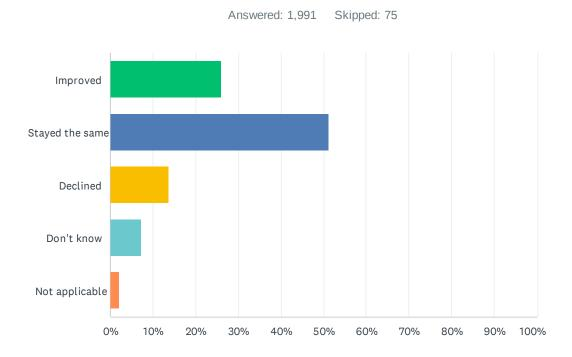
ANSWER CHOICES	RESPONSES	
Strongly agree	21.43%	426
Agree	52.21%	1,038
Disagree	13.48%	268
Strongly disagree	5.23%	104
Don't know	7.65%	152
TOTAL		1,988

Q17 How satisfied are you with the resources available to support your learning?



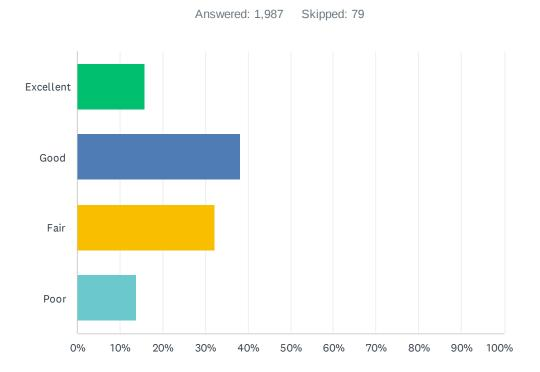
ANSWER CHOICES	RESPONSES	
Strongly satisfied	12.27%	244
Satisfied	67.15%	1,335
Dissatisfied	11.87%	236
Strongly dissatisfied	3.07%	61
Don't know	5.63%	112
TOTAL		1,988

Q18 In your opinion, has the quality of education you've experienced improved, stayed the same or declined in the past three years?



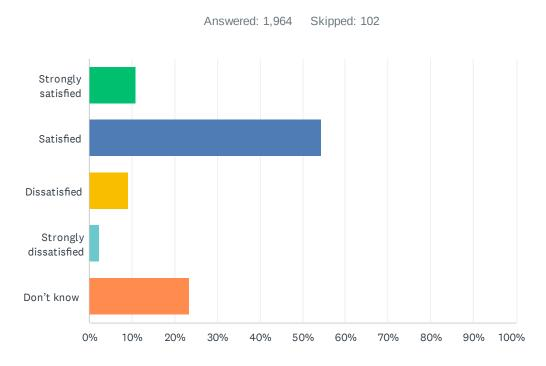
ANSWER CHOICES	RESPONSES	
Improved	25.92%	516
Stayed the same	51.08%	1,017
Declined	13.61%	271
Don't know	7.28%	145
Not applicable	2.11%	42
TOTAL		1,991

Q19 How do you rate the physical condition of your school?



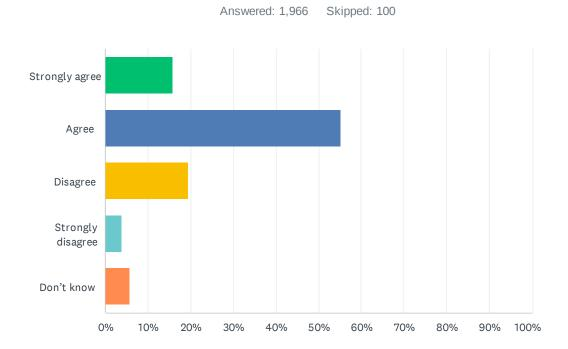
ANSWER CHOICES	RESPONSES	
Excellent	15.85%	315
Good	38.15%	758
Fair	32.11%	638
Poor	13.89%	276
TOTAL	1	1,987

Q20 How satisfied are you with the opportunities provided for your parents and caregivers to be involved in your education? Refer to the EIPS Parent Engagement overview for examples of involvement and engagement opportunities that help support student success.



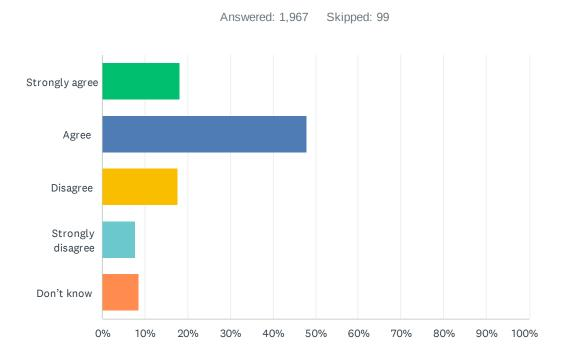
ANSWER CHOICES	RESPONSES	
Strongly satisfied	10.95%	215
Satisfied	54.38%	1,068
Dissatisfied	9.06%	178
Strongly dissatisfied	2.24%	44
Don't know	23.37%	459
TOTAL		1,964

Q21 Teachers keep me informed about my progress and achievement in my courses.



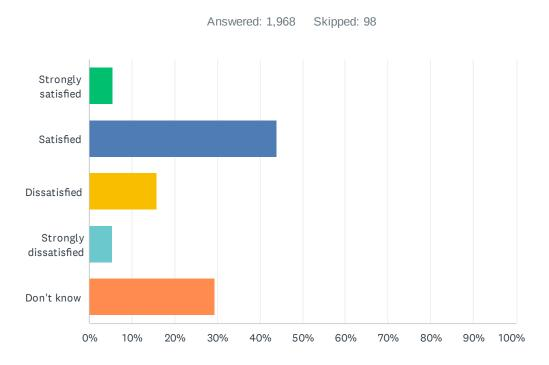
ANSWER CHOICES	RESPONSES	
Strongly agree	15.87%	312
Agree	55.29%	1,087
Disagree	19.33%	380
Strongly disagree	3.76%	74
Don't know	5.75%	113
TOTAL		1,966

Q22 I can openly and honestly communicate with teachers, staff and students at my school.



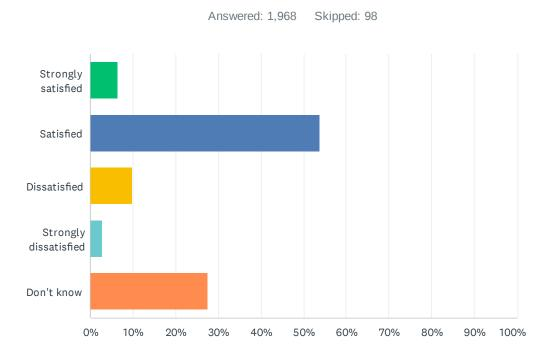
ANSWER CHOICES	RESPONSES	
Strongly agree	18.10%	356
Agree	47.94%	943
Disagree	17.74%	349
Strongly disagree	7.68%	151
Don't know	8.54%	168
TOTAL		1,967

Q23 How satisfied are you with the Division's commitment to engaging stakeholders—including students—about matters that affect decision-making and public education?



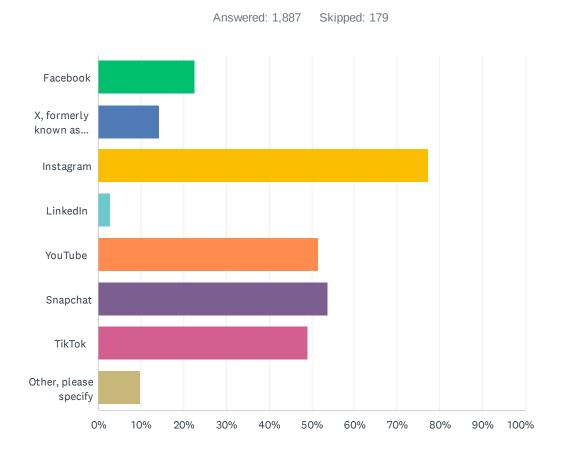
ANSWER CHOICES	RESPONSES	
Strongly satisfied	5.49%	108
Satisfied	43.85%	863
Dissatisfied	15.85%	312
Strongly dissatisfied	5.39%	106
Don't know	29.42%	579
TOTAL		1,968

Q24 How satisfied are you with the Division's commitment to advocating for public education?



ANSWER CHOICES	RESPONSES	
Strongly satisfied	6.30%	124
Satisfied	53.66%	1,056
Dissatisfied	9.91%	195
Strongly dissatisfied	2.69%	53
Don't know	27.44%	540
TOTAL		1,968

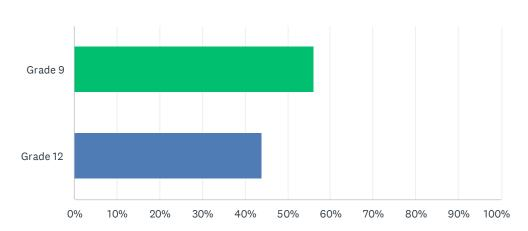
Q25 The Division and schools often share news and information on social media. Which of the following social media platforms do you use? Check all that apply.



ANSWER CHOICES	RESPONSES	
Facebook	22.58%	426
X, formerly known as Twitter	14.31%	270
Instagram	77.37%	1,460
LinkedIn	2.76%	52
YouTube	51.56%	973
Snapchat	53.79%	1,015
TikTok	49.07%	926
Other, please specify	9.75%	184
Total Respondents: 1,887		

Q26 What grade are you currently in?





ANSWER CHOICES	RESPONSES	
Grade 9	56.08%	1,102
Grade 12	43.92%	863
TOTAL		1,965